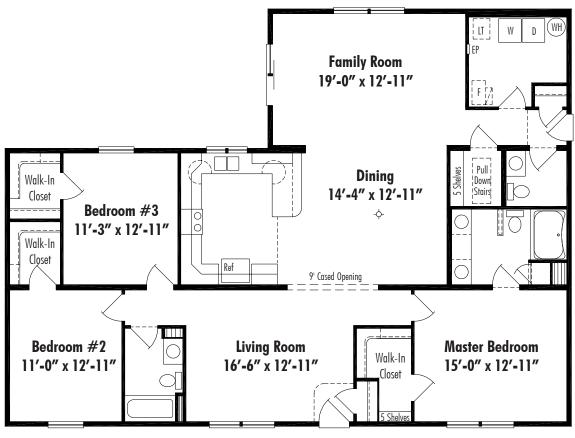
### Waverly B • Traditional Ranch

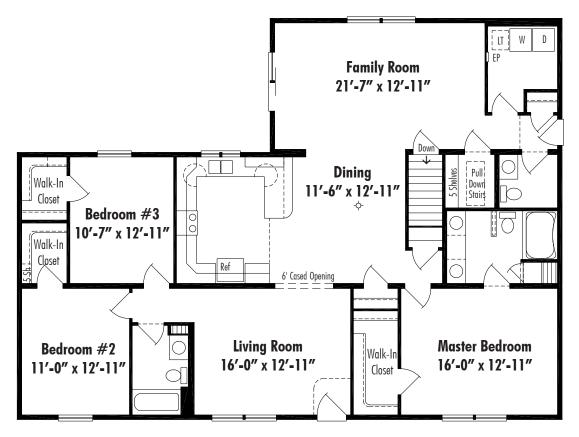


Waverly B Crawl Space 41' x 56', 1941 Sq. Ft. Living Area

Floor plan dimensions are approximate. Artist's floorplans, elevation renderings and photographs are for illustration purposes only and may include optional features. Garages, porches and other attachments are not included unless specified in the written contract. All construction details and specifications must be written in the contract. No oral conditions.

## **Einibilt Homes**

#### Waverly C . Traditional Ranch



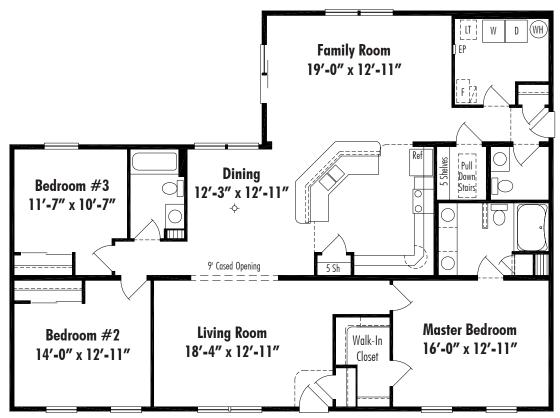
Waverly C Basement 41' x 56', 1941 Sq. Ft. Living Area

Floor plan dimensions are approximate. Artist's floorplans, elevation renderings and photographs are for illustration purposes only and may include optional features. Garages, porches and other attachments are not included unless specified in the written contract. All construction details and specifications must be written in the contract. No oral conditions.

# **Unibilt Homes**

©2005 Unibilt Industries, Inc. All Right Reserved

#### Waverly D . Traditional Ranch



Waverly D Crawl Space 41' x 56', 1941 Sq. Ft. Living Area

Floor plan dimensions are approximate. Artist's floorplans, elevation renderings and photographs are for illustration purposes only and may include optional features. Garages, porches and other attachments are not included unless specified in the written contract. All construction details and specifications must be written in the contract. No oral conditions.

